Hopper combo AA


extremis[®]

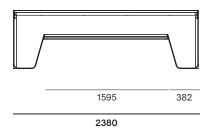
© design by Dirk Wynants





Dimensions

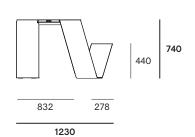
The Hopper combo AA is available in 3 lengths











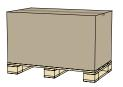
Box dimensions

The Hopper combo AA comes in 4 boxes

Box 1: Tabletop



Box 3: Picnic legs + mounting kit



Box 2: bench



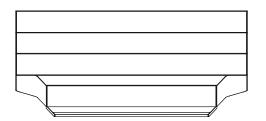
Box 4: Straight legs



Box dimensions (mm)		L	W	Н	Qty	Volume (m3)	Gross weight (kg)	Net weight (kg)	Packaging weight (kg)
Hopper combo AA 240	Box 1	2470	870	150	1	0,32	55,00	43,00	12,00
	Box 2	1650	320	255	1	0,13	27,00	25,00	2,00
	Вох 3	1136	646	635	1	0,47	37,40	21,20	16,20
	Box 4	915	320	105	1	0,03	15,00	13,00	2,00
					Total:	0,95	134,40	102,20	32,20
Hopper combo AA 300	Box 1	3040	870	150	1	0,40	69,00	54,00	15,00
	Box 2	2420	320	255	1	0,20	34,00	31,00	3,00
	Вох 3	1136	646	635	1	0,47	37,40	21,20	16,20
	Box 4	915	320	105	1	0,03	15,00	13,00	2,00
					Total:	1,10	155,40	119,20	36,20
Hopper combo AA 360	Box 1	3735	870	150	1	0,49	83,00	65,00	18,00
	Box 2	3020	320	255	1	0,25	41,00	37,00	4,00
	Вох 3	1136	646	635	1	0,47	37,40	21,20	16,20
	Box 4	915	320	105	1	0,03	15,00	13,00	2,00
					Total:	1,24	176,40	136,20	40,20

Backrest

The backrest is available in 3 lengths




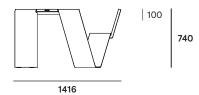
Backrest box

The backrests comes in 1 box

Box 5: Profile + supports








Dimensions (mm)	L
Backrest for 240	1393
Backrest for 300	1993
Backrest for 360	2595

Box dimensions (mm)		L	W	н	Qty	Volume (m3)	Gross weight (kg)	Net weight (kg)	Packaging weight (kg)
Backrest for 240	Box 5	1500	150	100	1	0,02	4,50	4,00	0,50
Backrest for 300	Box 5	2100	150	100	1	0,03	5,25	4,50	0,75
Backrest for 360	Box 5	2700	150	100	1	0,04	6,00	5,00	1,00

Cushion

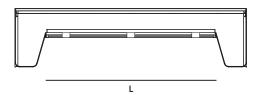
The cushions are available in 4 lengths

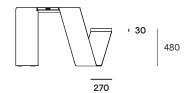


Cushion box

The cushions comes in 1 plastic bag

Bag 1: cushion

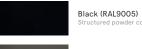




Dimensions (mm)	L
Cushion for 240	1570
Cushion for 300	2170
Cushion for 360	2770

Box dimensions (mm)		L	W	н	Qty	Volume (m3)	Gross weight (kg)	Net weight (kg)	Packaging weight (kg)
Cushion for 240	Bag 1	1570	270	30	1	0,01	1,60	1,60	0,00
Cushion for 300	Bag 1	2170	270	30	1	0,02	2,00	2,00	0,00
Cushion for 360	Bag 1	2770	270	30	1	0,02	2,40	2,40	0,00

Tabletop, bench, legs & backrest





Earth Structured powder coating



Verdigris ed powder coating



Reed green (RAL6013)



Sunbrella® cushions





Dark taupe Sunbrella Natté



Marble Sunbrella Lopi



Charcoal



Leaf green Sunbrella Heritage



Rust Sunbrella Heritage



Materials	Key facts	Thickness	Layer thickness	Density	In/outdoor	Water	UV color fastness	Flame retarding
		mm	micron					
Structured powder coated aluminium tabletop, bench, legs & backrest	 A technique of applying dry paint to a part Electrostatically charged and sprayed onto the object More scratch-resistant than non structured powder coating 	8	50 - 100	2,70 10 ³ kg/m ³	Outdoor & indoor	n.a.	Very good: color can fade to some extent when expo- sed to UV	NEN -EN13501- 1 A2-s1 **
Sunbrella® cushions	100% Sunbrella Acrylic Best outdoor fabric available for making cushions Dirt repellent Not waterproof, store inside! Machine washable at max. 30°C. Ironing restores the protective layer	0,50	n.a.	260 g/m²	Outdoor & indoor	The fa- bric has a water column of 350 mm (EN 20811)	7/8 (ISO 105-B02)	/

Good to know

- 'Hopper' stands for 'Hop Picker', because the range is inspired by hop gardens, harvests and beer fests.
- The legs (for the benches) are cut out of an aluminium or metal sheet nearly without any loss of material.
- Hopper combo AA allows you to add more seating comfort with Captain's chairs, and allows kids in a kids chair or people in a wheelchair to join the company.





Maintenance

POWDER COATED PARTS

Spray Extremis Multi Cleaner.

Simply allow to dry.

Let the suds soak in for a moment. Rinse thoroughly to remove all soap residue.

Shake or brush off loose dirt immediately.

Use a soft brush and make circular movements.

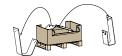
White powder coating obviously requires more maintenance.

lt's also possible to put the blanket and the pillow covers in a washing machine (max 40°C). Follow the cleaning instruction on the label. If the cushion has metal brackets, we recommend turning the cover inside out first to avoid damaging the washing machine. In this case, leave the zipper open

Important

- Use our packaging material for better support to attach the legs to the tabletop.
 - 1. Leave the box on the pallet.
 - 2. Remove the lid of the box. 3. Take the legs out of the box.
- 4. Put the lid back on the box.
- 5. Put the tabletop on top of the box.
- 6. Assemble the Hopper combo.







Warnings A

General

- Do not use any sharp tools to open the packaging.
- We strongly advise against using power tools.
- Tripping hazard, mind your step.
- Do not put out cigarettes on the table.
- Not grafitti proof.
- Do not leave children unattended whilst playing on the table.
- To avoid danger of suffocation, keep plastic bags away from babies and children.
- Colors can differ over years and from batch to

Product

Do not drag the table, but carry it with minimum 2 people.

- · The packaging material of the legs must stay intact, you need it to attach the legs to the tabletop.
- 240 cm: max. 5 people or 400 kg per bench 300 cm: max. 6 people or 480 kg per bench - 360 cm: max. 7 people or 560 kg per bench.
- · Regularly clean the flat surface of the legs.

Powder coating

- White powder coating requires more maintenance.
- Do not use abrasive scouring powders or scourers as they will scratch the surface.
- Color can fade to some extent when exposed to UV.
- Flame retarding NEN-EN13501-1 A2-sl -Satisfying the same criteria as Class B for the SBI-test according to EN13823. In addition, under conditions of a fully developed fire these products
- will nog significantly contribute to the fire load and fire growth.
- Dark colors can get very hot in sunny weather.

Sunbrella

- Not waterproof, store inside!
- Shake or brush off loose dirt immediately.
- UV color fasteness: 7/8 (ISO 105-B02).

The content of this document, in particular the mentioned models, is protected by copyrights and/or design rights. The present document and its content is communicated to you for information purposes only. Any partial or total reproduction or any other use without our prior written permission is strictly prohibited. This technical sheet remains subject to possible changes. All dimensions are in mm, unless mentioned otherwise. Extremis is not responsible for the errors in the documentation of products. All measurements are approximate and are provided for informational purposes only

Tech sheet